## Series 3 Technician's Installation and Service Training Manual Chamberlain 355LM Receiver Installation and Wiring Instruction



Warning Electrical Shock Hazard To prevent serious injury or death always ensure power is disconnected when wiring anything into the ZAP Controller.

Materials required Chamberlain 355LM receiver, appropriate Chamberlain transmitter, 16-20 awg 3 conductor cable. Tools required Small technicians slotted screwdriver

Isolate the power supply before wiring any device into a ZAP Controller.

It is feasible to mount the Chamberlain 355LM receiver inside the case lid of the ZAP Controller. Ensure it is positioned as shown in (Figure A). You may secure the receiver in place using double sided tape.

All wiring for the radio receiver onto the ZAP control board is connected to the radio wiring connections as indicated in (Figure B) and highlight ted in red.

Terminal 1 (Common) on the Chamberlain receiver (Figure C) is wired and terminated into the 0V connection on TB9. (Figure D)

If cyclic operation by radio control is desired, terminal 2 (Relay) on the Chamberlain receiver (Figure C) is wired and terminated into the Radio connection on TB9. (Figure E)

If only an open function is required (If use of the auto-close timer is employed, it is recommended that only the open be used), wire terminal 2 of the Chamberlain receiver (Figure C) to the open connection on TB3. (Figure F)

Wire terminal 3 (Radio Power) of the Chamberlain receiver (Figure C) to the 24V Power supply, labeled 24V on TB9. (Figure G)

Inside the receiver, move the output duration jumper from P2 and M to P2 and C. (Figure H)

Restore the power supply and program your receiver per the radio control manufacturer's instructions.



Figure A





Figure B









Chamberlain 355LM Receiver Installation and Wiring Instruction

Series 3 Technician's Installation and Service

**Training Manua** 

D

Figure G

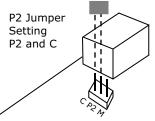


Figure H





Figure E

Simply Logical ZAP Controls 100 Waterloo Blvd. Anglesey Business Park, Littleworth Road, Cannock, Staffordshire, England UK Contact

**ZAP Series 3** 

USA Contact

Online

USA Tech Support

011-44-154-387-9444 931-510-4432 931-510-4432 www.zap-uk.com

sales@zap-uk.com sales@zap-america.com via telephone or text